UNITED STATES SECURITIES AND EXCHANGE COMMISSION

Washington, D.C. 20549

FORM 8-K

CURRENT REPORT
PURSUANT TO SECTION 13 OR 15(d)
OF THE SECURITIES EXCHANGE ACT OF 1934

June 26, 2015

Date of Report (Date of earliest event reported)

SYNCHRONY FINANCIAL

(Exact name of registrant as specified in its charter)

Delaware (State or other jurisdiction of incorporation) 001-36560 (Commission File Number) 51-0483352 (I.R.S. Employer Identification No.)

777 Long Ridge Road, Stamford, Connecticut (Address of principal executive offices)

06902 (Zip Code)

 $(203)\ 585\text{-}2400$ (Registrant's telephone number, including area code)

N/A

(Former name or former address, if changed since last report)

Check the appropriate box below if the Form 8-K filing is intended to simultaneously satisfy the filing obligation of the registrant under any of the following provisions:

- " Written communications pursuant to Rule 425 under the Securities Act (17 CFR 230.425)
- " Soliciting material pursuant to Rule 14a-12 under the Exchange Act (17 CFR 240.14a-12)
- " Pre-commencement communications pursuant to Rule 14d-2(b) under the Exchange Act (17 CFR 240.14d-2(b))
- " Pre-commencement communications pursuant to Rule 13e-4(c) under the Exchange Act (17 CFR 240.13e-4(c))

Item 7.01 Regulation FD Disclosure.

Synchrony Financial (the "Company") today released the results of the annual stress tests conducted by Synchrony Bank (the "Bank"), a wholly-owned subsidiary of the Company, in accordance with the Dodd-Frank Wall Street Reform and Consumer Protection Act. These results are included as Exhibit 99.1 hereto and incorporated by reference into this Item 7.01. The results are also available on the Investor Relations page of the Company's website at www.investors.synchronyfinancial.com.

The information contained in this Item 7.01 of this Current Report on Form 8-K, including Exhibit 99.1, is furnished pursuant to Item 7.01 of Form 8-K and shall not be deemed to be "filed" for purposes of Section 18 of the Securities Exchange Act of 1934, as amended, or otherwise subject to the liabilities of that section, nor shall it be deemed incorporated by reference in any filing under the Securities Act of 1933, as amended, or the Securities Exchange Act of 1934, as amended, except as shall be expressly stated by specific reference in such filing.

Item 9.01 Financial Statements and Exhibits.

(d) Exhibits

The following exhibit is being furnished as part of this report:

Number Description

99.1 Synchrony Bank Dodd-Frank Act Stress Test Disclosures dated June 26, 2015

SIGNATURES

Pursuant to the requirements of the Securities Exchange Act of 1934, the registrant has duly caused this report to be signed on its behalf by the undersigned hereunto duly authorized.

SYNCHRONY FINANCIAL

Date: June 26, 2015 By: /s/ Jonathan Mothner

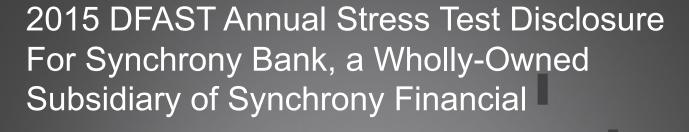
Name: Jonathan Mothner


Title: Executive Vice President, General Counsel and Secretary

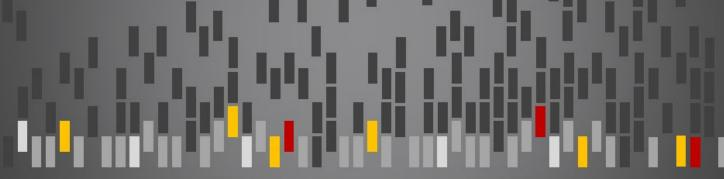
EXHIBIT INDEX

<u>Number</u> 99.1

<u>Description</u>
Synchrony Bank Dodd-Frank Act Stress Test Disclosures dated June 26, 2015









Disclaimers

Cautionary Statement Regarding Forward-Looking Statements

This presentation contains certain forward-looking statements as defined in Section 27A of the Securities Act of 1933, as amended, and Section 21E of the Securities Exchange Act of 1934, as amended, which are subject to the "safe harbor" created by those sections. Forward-looking statements may be identified by words such as "outlook," "expects," "intends," "anticipates," "plans," "believes," "seeks," "targets," "estimates," "will," "should," "may" or words of similar meaning, but these words are not the exclusive means of identifying forward-looking statements. Forward-looking statements are based on management's current expectations and assumptions, and are subject to inherent uncertainties, risks and changes in circumstances that are difficult to predict. As a result, actual results could differ materially from those indicated in these forward-looking statements. Factors that could cause actual results to differ materially include global political, economic, business, competitive, market, regulatory and other factors and risks, such as: the impact of macroeconomic conditions and whether industry trends we have identified develop as anticipated; retaining existing partners and attracting new partners, concentration of our platform revenue in a small number of Retail Card partners, promotion and support of our products by our partners, and financial performance of our partners; our need for additional financing, higher borrowing costs and adverse financial market conditions impacting our funding and liquidity, and any reduction in our credit ratings; our ability to securitize our loans, occurrence of an early amortization of our securitization facilities, loss of the right to service or subservice our securitized loans, and lower payment rates on our securitized loans; our ability to grow our deposits in the future: changes in market interest rates and the impact of any margin compression; effectiveness of our risk management processes and procedures, reliance on models which may be inaccurate or misinterpreted, our ability to manage our credit risk, the sufficiency of our allowance for loan losses and the accuracy of the assumptions or estimates used in preparing our financial statements; our ability to offset increase in our costs in retailer share arrangements; competition in the consumer finance industry; our concentration in the U.S. consumer credit market; our ability to realize the value of strategic investments; reductions in interchange fees; fraudulent activity; cyber-attacks or other security breaches; failure of third parties to provide various services that are important to our operations; disruptions in the operations of our computer systems and data centers; international risks and compliance and regulatory risks and costs associated with international operations; alleged infringement of intellectual property rights of others and our ability to protect our intellectual property; litigation and regulatory actions; damage to our reputation; our ability to attract, retain and motivate key officers and employees; tax legislation initiatives or challenges to our tax positions and state sales tax rules and regulations; significant and extensive regulation, supervision, examination and enforcement of our business by governmental authorities, the impact of the Dodd-Frank Act and the impact of the CFPB's regulation of our business; changes to our methods of offering our CareCredit products; impact of capital adequacy rules; restrictions that limit Synchrony Bank's ability to pay dividends; regulations relating to privacy, information security and data protection; use of third-party vendors and ongoing third-party business relationships; failure to comply with anti-money laundering and anti-terrorism financing laws; effect of General Electric Capital Corporation being subject to regulation by the Federal Reserve Board both as a savings and loan holding company and as a systemically important financial institution; General Electric Company (GE) not completing the separation from Synchrony Financial as planned or at all, GE's inability to obtain savings and loan holding company deregistration (GE SLHC Deregistration) and GE continuing to have significant control over us; completion by the Federal Reserve Board of a review (with satisfactory results) of our preparedness to operate on a standalone basis, independently of GE, and Federal Reserve Board approval required for us to continue to be a savings and loan holding company, including the timing of the approval and the imposition of any significant additional capital or liquidity requirements; our need to establish and significantly expand many aspects of our operations and infrastructure; delays in receiving or failure to receive Federal Reserve Board agreement required for us to be treated as a financial holding company after the GE SLHC Deregistration; loss of association with GE's strong brand and reputation; limited right to use the GE brand name and logo and need to establish a new brand; GE has significant control over us; terms of our arrangements with GE may be more favorable than what we will be able to obtain from unaffiliated third parties; obligations associated with being a public company, our incremental cost of operating as a standalone public company could be substantially more than anticipated; GE could engage in businesses that compete with us, and conflicts of interest may arise between us and GE; and failure caused by us of GE's distribution of our common stock to its stockholders in exchange for its common stock to qualify for tax-free treatment, which may result in significant tax liabilities to GE for which we may be required to indemnify GE. Forward-looking statements in this presentation include projections of Synchrony Bank's results of operations and financial condition, under a hypothetical scenario incorporating a set of assumed economic and financial conditions that are more adverse than Synchrony Bank expects, as prescribed by the Office of the Comptroller of the Currency. The projections do not represent forecasts of expected losses, revenue, net income, risk-weighted assets, capital or capital ratios, but rather reflect possible results under the prescribed hypothetical scenario.

For the reasons described above, we caution you against relying on any forward-looking statements, which should also be read in conjunction with the other cautionary statements that are included elsewhere in this presentation and in Synchrony Financial's public filings, including under the heading "Risk Factors" in Synchrony Financial's Annual Report on Form 10-K for the fiscal year ended December 31, 2014, as filed on February 23, 2015. You should not consider any list of such factors to be an exhaustive statement of all of the risks, uncertainties, or potentially inaccurate assumptions that could cause our current expectations or beliefs to change. Further, any forward-looking statement speaks only as of the date on which it is made, and we undertake no obligation to update or revise any forward-looking statement to reflect events or circumstances after the date on which the statement is made or to reflect the occurrence of unanticipated events, except as otherwise may be required by law.



Overview

- The 2015 Annual Stress Test Disclosure presents the results of the annual stress tests conducted by Synchrony Bank (the "Bank"), a wholly-owned subsidiary of Synchrony Financial, in accordance with the Dodd-Frank Act Company-Run Stress Test requirements for Banking Organizations with Total Consolidated Assets of more than \$10 Billion but less than \$50 Billion. The stress tests indicate the potential impact on certain financial measures of the Bank over a nine-quarter planning horizon from 4Q 2014 through 4Q 2016 for three macroeconomic scenarios: Supervisory Baseline, Supervisory Adverse, and Supervisory Severely Adverse.
- The results for all three scenarios are reported to the Office of the Comptroller of the Currency ("OCC"), and the Bank is also required to publicly disclose a summary of the results for the Supervisory Severely Adverse Scenario.
- The results presented are based on capital action assumptions that would be consistent with the Supervisory Severely Adverse Scenario and the Bank's internal practices:
 - Dividend payments are limited to no more than the prior quarter earnings. As a federal savings
 association with assets less than \$50 billion, the Bank is not required to include an average of the prior
 four quarters of dividends.
 - No additional capital issuances or redemptions are contemplated.
- The results represent hypothetical estimates consistent with the requirements prescribed by the OCC and do not represent the Bank's forecast of expected losses, revenue, net income, risk-weighted assets, capital or capital ratios.
- Note that Bank assets comprise approximately 63% of total Synchrony Financial assets at 3Q 2014 and therefore, results may not be representative of consolidated stress results.
- Overall results were reviewed with the Bank's Enterprise Risk Management Committee, Risk Committee, and Board of Directors.
 synchrony

Supervisory Severely Adverse Description

- The Supervisory Severely Adverse scenario is not a forecast, but rather a
 hypothetical sequence of events designed to assess the strength of banking
 organizations and their resilience to a severely adverse economic
 environment.
- The Supervisory Severely Adverse scenario features the following macroeconomic assumptions:
 - A substantial weakening in global economic activity, accompanied by large reductions in asset prices;
 - A deep and prolonged U.S. recession in which the unemployment rate increases by 400 bps from its level in 3Q 2014, peaking at 10.1% in the middle of 2016;
 - A decline in house prices by approximately 25% during the scenario period relative to their level in 3Q 2014; and
 - A reduction in the level of real GDP by approximately 450 bps from 3Q 2014 to the end of 2015, with recovery beginning thereafter.



Risk Coverage

Synchrony Bank intends to capture its material risk exposures through its stress testing policies, procedures, and processes. The types of material risk exposures encompassed in this hypothetical exercise include the following:

Risks	Description	Primary Components
Credit Risk	Loss that arises when an obligor fails to meet contractual terms, including nonpayment of receivables, or failure to produce returns as forecasted.	 Allowance for Loan Losses ("ALLL") Pre-Provision Net Revenue ("PPNR") Provision for Loan Losses
Market Risk (including interest rate risk)	Loss due to changes in interest rates, FX rates, equity prices, and asset and collateral values.	Net Interest Income ("NII")Other Comprehensive Income ("OCI")
Operational Risk	Loss resulting from inadequate or failed internal processes, people and systems, or from external events, including fraud.	Non-interest ExpenseOperational Risk Losses
Liquidity Risk	Potential inability to access sufficient funds to meet funding needs and financial obligations.	Liquidity PortfolioNII
Strategic Risk	Risk to capital and earnings resulting from changes in the business environment or adverse business decisions.	PPNREquity



Stress Test Methodology: Overview

- The Bank considers a broad range of potential stresses to its balance sheet, capital levels, PPNR, and provision for loan losses.
- The Bank uses both qualitative and quantitative methods to translate risk
 measures including proprietary econometric forecasting models coupled
 with management judgment to estimate the financial impact to PPNR,
 provision for loan losses and risk-weighted assets ("RWAs") by product, for
 the nine-quarter stress test horizon.
 - PPNR includes net interest income, inclusive of retailer share arrangements ("RSAs"), non-interest income, and non-interest expense.
 - Provision for loan losses reflects net charge-offs of loans and changes in the ALLL.
 - The Tier 1 Common ratio is calculated using a Basel I approach for all periods.
 - All other capital ratios and RWAs reflect a Basel I approach for 2014 and a
 Basel III standardized approach ¹ for 2015 and 2016 applied to balance sheet
 projections under the macroeconomic conditions of the Supervisory Severely
 Adverse Scenario.

¹ Consistent with the OCC's capital transition rules



Stress Test Methodology: PPNR

- Interest income is estimated across the Bank's lending products, using proprietary econometric forecasting models. These models and other forecasting methodologies estimate loan receivable balances, interest and fees on loans, and RSAs.
- RSAs are generally structured to share in the economic performance of retailer partner programs above a negotiated threshold. Estimated payments to partners pursuant to these RSAs generally decrease in a stress environment and therefore mitigate (benefit) the impact on the Bank's profitability over the planning horizon.
- Interest expense is estimated for all deposit and borrowings channels, using internally developed forecasting methodologies to estimate expected funding balances multiplied by projected interest rates.
- Non-interest income is generally estimated by forecasting the volume of transactions and the fees or rates associated with that volume.
- Non-interest expense is estimated in several components including:
 - Volume-driven expenses that vary based on changes in business sales.
 - Fixed expenses that reflect the company's built-in infrastructure costs.
 - Losses related to operational events that include credit card fraud losses using proprietary
 econometric forecasting models, and other operational loss events, using other forecasting
 methodologies including scenario analysis.



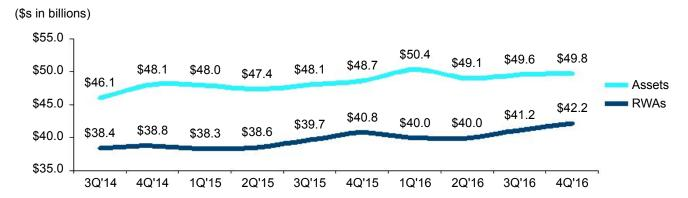
Stress Test Methodology: Provision for Loan Losses

- Provision for loan losses is forecasted in two key components: net chargeoffs of loans and changes in the ALLL.
- Net charge-offs are a function of gross charge-offs net of recoveries.
 - Gross charge-offs of loans are estimated using proprietary econometric forecasting models that consider the statistical relationship between macroeconomic variables and credit loss for the Bank's products based on historical experience.
 - Recovery performance is modeled at the product level based on the statistical relationship between macroeconomic variables and historical charge-offs available for collection.
 - The key macroeconomic variables considered are unemployment rate, gross domestic product, disposable income, home price index, and consumer price index.
- Reserves are estimated based on a forward view of net charge-offs impacted by multiple factors using current ALLL practices.
 - The substantial majority of the reserve build over the planning horizon is estimated to occur in 4Q 2014 in anticipation of future net charge-offs as the economy rapidly deteriorates.



Stress Test Methodology: Risk-Weighted Assets

- Under the Supervisory Severely Adverse Scenario, the Bank estimates that business volume would grow, albeit at a much slower rate than under a base case set of economic conditions as consumers reduce spending under a severe macroeconomic environment.
- Lower payment rates would lead to modest asset growth.
- In this scenario, RWAs would move in line with asset levels over the ninequarter stress test, ranging between 79% and 85% of total assets through the time horizon.





Supervisory Severely Adverse Scenario Results

Actual 3Q 2014 and hypothetical stressed capital ratios and RWAs¹ from 4Q 2014 through 4Q 2016 under the Supervisory Severely Adverse Scenario

		Stressed Capital Ratios		
	Actual 3Q 2014	Ending 4Q 2016	Minimum	
Tier 1 Common Ratio (%) ²	15.7%	16.4%	14.6%	
Common Equity Tier 1 Capital Ratio (%)	N/A	16.6%	15.7%	
Tier 1 Risk-Based Capital Ratio (%)	15.7%	16.6%	14.6%	
Total Risk-Based Capital Ratio (%)	17.0%	17.9%	16.0%	
Tier 1 Leverage Ratio (%) ³	13.2%	14.2%	12.0%	
Tangible Capital Ratio (%) ⁴	13.9%	14.2%	12.2%	
RWAs (\$ in billions)				
General approach (Basel I)	\$38.4	\$41.5		
Basel III standardized approach		\$42.2		

¹ For each quarter in 2014 RWAs are calculated using the Basel I general risk-based capital approach. For each quarter in 2015 and 2016, RWAs are calculated under the Basel III standardized approach consistent with the OCC's capital transition rules.

⁴ Calculated in accordance with 12 CFR Part 3.



² Tier 1 Common Ratio uses the Basel I general risk-based capital approach for 2014 through 2016.

³ In 2014 the Tier 1 Leverage ratio is calculated as Tier 1 Capital divided by adjusted end of period assets. In 2015 and 2016 the Tier 1 Leverage Ratio is calculated as Tier 1 Capital divided by adjusted average assets.

Supervisory Severely Adverse Scenario Results

Nine-quarter cumulative profit and loss metrics under the Supervisory Severely Adverse Scenario (4Q 2014 – 4Q 2016)

	\$ in Billions	% of Average Assets ¹
Pre-Provision Net Revenue ²	\$10.5	21.7%
Less		
Provision for Loan Losses	\$8.8	
Realized (Gains)/Losses on Securities (AFS/HTM)	\$0.0	
Other Losses/(Gains)	\$0.0	
Equals		
Net Income before Taxes	\$1.7	3.5%
Memo items (\$ in billions)		
OCI ³	\$0.0	

³ OCI includes unrealized gains and losses on investments in debt and marketable equity securities held by the Bank that are available for sale, net of tax.



¹ Average assets is the nine-quarter average of total assets. Percent of Average Assets is calculated as nine-quarter cumulative PPNR and nine-quarter cumulative net income before tax divided by Average Assets.

² PPNR includes total revenue (interest and non-interest income), net of interest expense and non-interest expense. Non-interest expense includes losses from operational risk events including credit card fraud losses.

Supervisory Severely Adverse Scenario Results

Nine-quarter cumulative loan losses by type of loans under the Supervisory Severely Adverse Scenario (4Q 2014 - 4Q 2016)

	\$ in Billions	Portfolio Loss Rates ¹
Loan Losses	\$7.8	19.7%
Credit Cards ²	\$7.5	19.8%
Commercial and Industrial ³	\$0.3	25.5%
Other Consumer ⁴	\$0.0	4.4%
Other Loans	\$0.0	0.0%

⁴ Other consumer loan losses include losses on consumer installment loans.



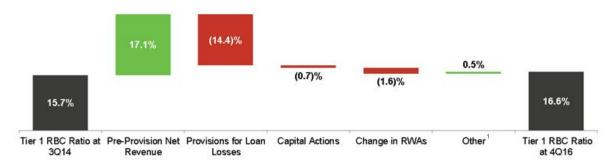
Portfolio loss rates calculated as the cumulative loan losses net of recoveries over nine quarters divided by average loan balances over nine quarters. Loan balances include held for sale balances.

² Credit card loan losses include losses on private label credit cards and Dual Cards.

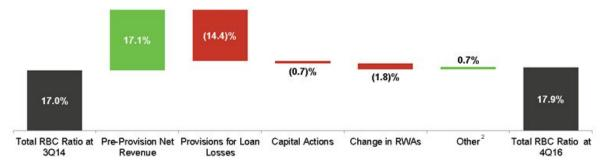
³ Commercial and industrial loan losses include losses on private label credit cards and Dual Cards for small to mid-sized commercial customers.

Supervisory Severely Adverse Scenario Drivers of Pro Forma Capital Ratios

Tier 1 Risk-Based Capital Ratio



Total Risk-Based Capital Ratio



[&]quot;Other" includes changes in goodwill, intangibles, and accumulated OCI.

² "Other" includes changes in goodwill, intangibles, accumulated OCI, and eligible ALLL.



